

Commonwealth Material

Electronic Resources at the Inner Temple Library



COMMONWEALTH LOCATIONS IN THE LIBRARY

ANGUILLA	Bay	E 123
ANTIGUA	Bay	E 123A
AUSTRALIA	Bays	E 123A-148
BAHAMAS	Bay	E 149
BARBADOS	Bays	E 149-150
BELIZE	Bay	E 150
BERMUDA	Bay	E 150
CANADA	Bays	E 150A-189B
CAYMAN ISLANDS	Bays	E 189B-190
DOMINICA	Bays	E 190-191
GIBRALTAR	(Littleton Basement)	
GRENADA	Bay	E 191
GUYANA	Bays	E 191-192
HONG KONG	Bays	E 192-195
INDIA	(Littleton Basement)	
JAMAICA	Bays	E 195-196
MALAYSIA	(Littleton Basement)	
MAURITIUS	Bay	E 196
MONTSERRAT	Bay	E 196
NEVIS	Bay	E 196
NEW ZEALAND	Bays	E 196-F 202
PAKISTAN	(Littleton Basement)	
ST. CHRISTOPHER & NEVIS	Bay	F 202
ST. HELENA	Bay	F 202
ST. LUCIA	Bay	F 202
ST. VINCENT & THE GRENADINES	Bays	F 203-204
SEYCHELLES	Bay	F 204
SINGAPORE	(Littleton Basement)	
SOUTH AFRICA	(Littleton Basement)	
TRINIDAD & TOBAGO	Bays	F 204-205
TURKS & CAICOS	Bay	F 205
VIRGIN ISLANDS	Bays	F 205
WEST INDIES	•	F 205-206
COMMONWEALTH TEXTBOOKS	Bays	F 207-208
COMMONWEALTH JOURNALS	Bay	F 208-209

COMMONWEALTH MATERIAL: ELECTRONIC RESOURCES AT THE INNER TEMPLE LIBRARY

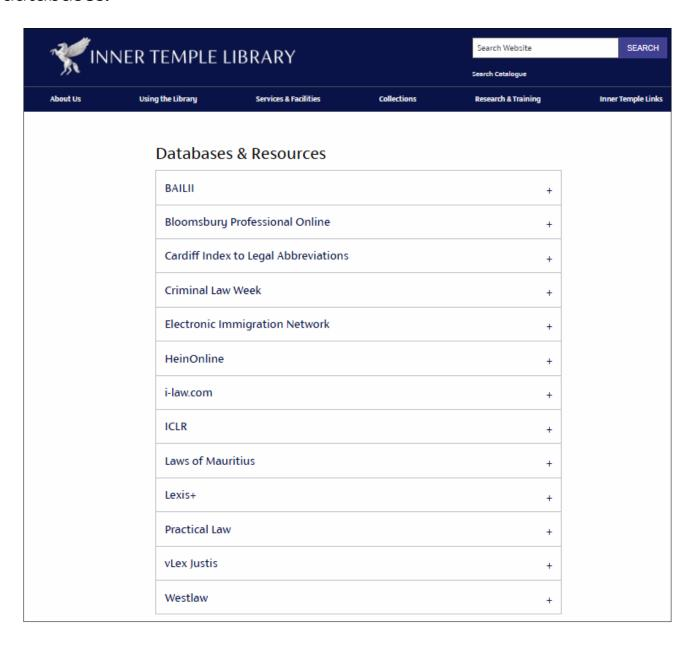
The Inner Temple Library holds hard copy resources and provides access to electronic resources for various Commonwealth jurisdictions.

This guide looks at the electronic resources.

Subscription databases

Our subscriptions to Lexis+, vlexJustis (JustisOne) and Westlaw provide access to a range of jurisdictions.

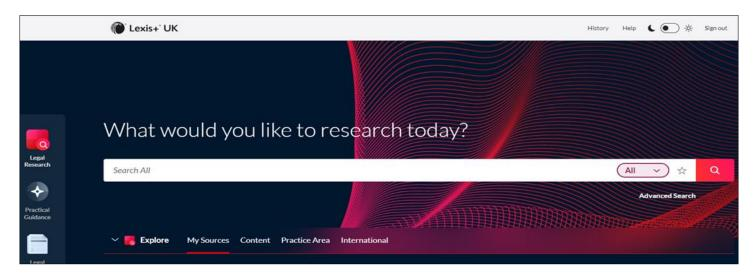
The home page on the PCs in the Library gives direct access to these databases.



LEXIS+

From the homepage click on the International tab. From here you can access materials relating to Australia, Canada, Hong Kong, India, Malaysia, New Zealand and Singapore.

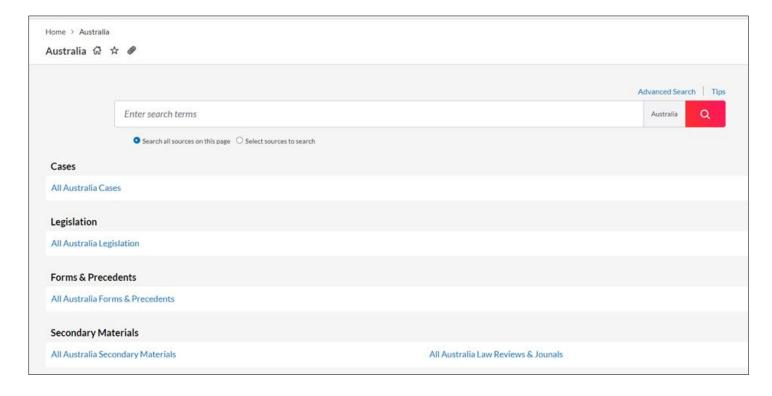
Note that you cannot search across all these jurisdictions.



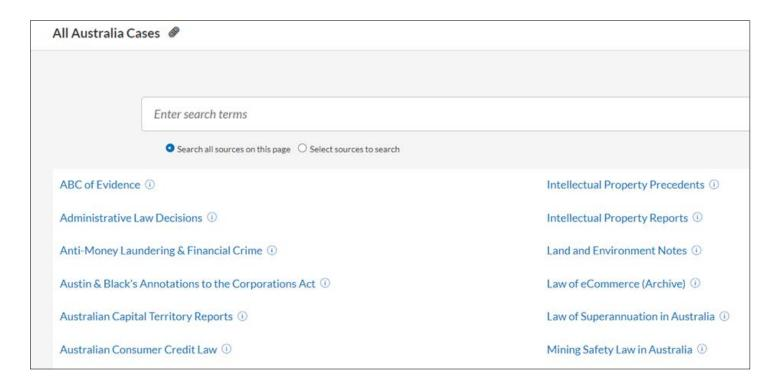
Searching

Select the country you need. The central search box allows you to search across all content.

For most countries there are options to search cases, legislation, forms & precedents and secondary sources.



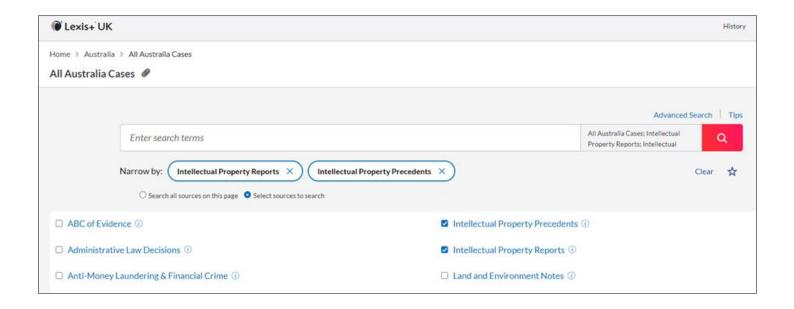
Under each category heading there is the option "All" e.g. All Australian Cases. Click on this to see a list of all the sources within that category.



Click on the source you need and a search box will appear. Enter your terms.

To search across several sources, click on the "All" option but also tick the button "Select sources to search". This will allow you to select the sources you want to search across.

The sources selected will be indicated under the search box. Now you can add your search terms.

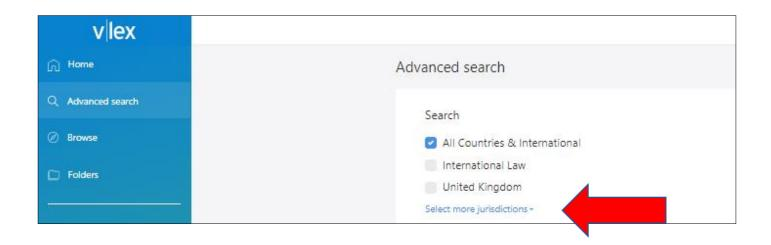


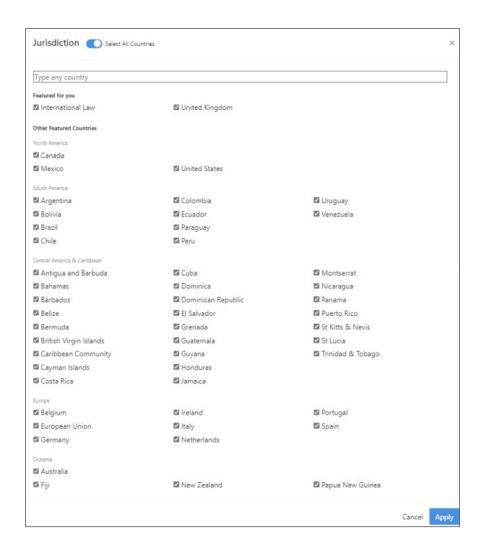
VLEX JUSTIS

The Inner Temple Library's subscription includes Bermuda Law Reports, Cayman Islands Law Reports and judgments from over 18 Caribbean jurisdictions. Please note that the database lists materials that the Inner Temple Library does not subscribe to. If you try to access material that is not within our subscription a warning notice will appear.

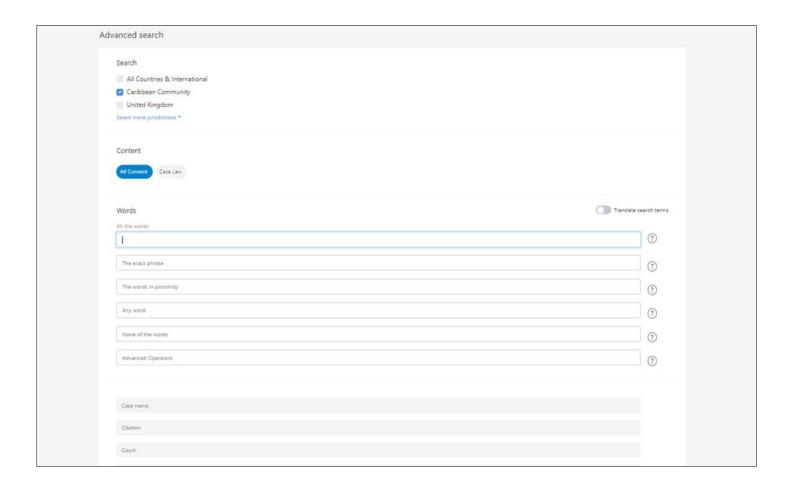
Searching

From the home page click on Advanced search. At the top of the page click on "Select more jurisdictions" to get a list of countries to select from. Click on Apply.



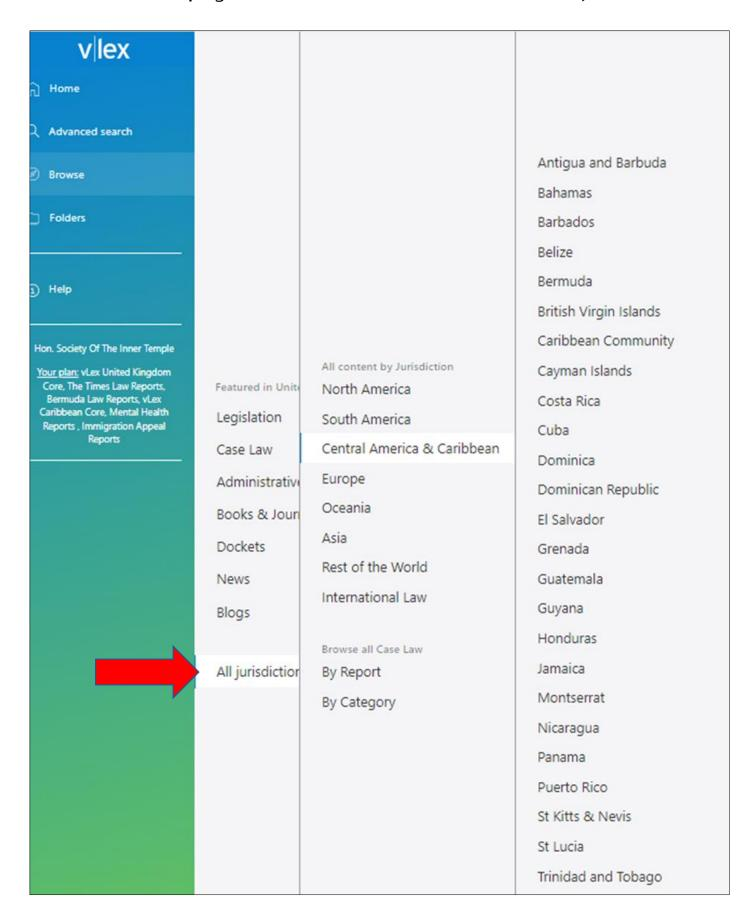


You can now enter your search terms in the boxes on screen.



Browsing by jurisdiction

From the Home page click Browse and then click on All jurisdictions.



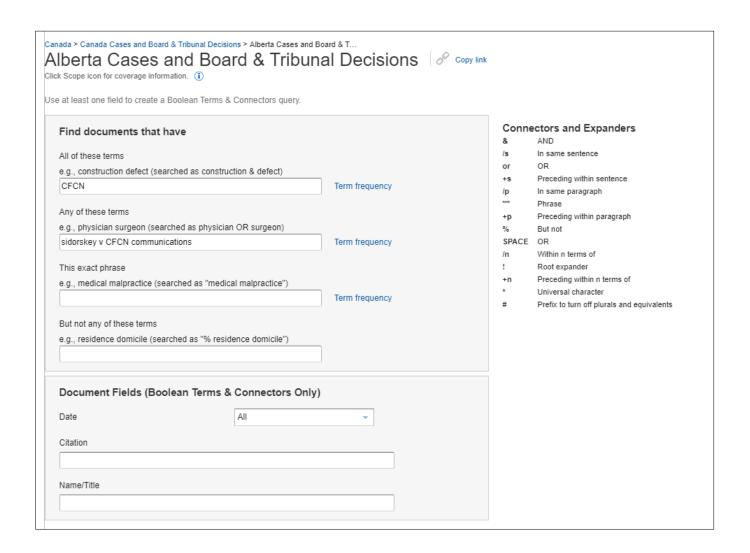
Continue to drill down until you reach the cases you need.

WESTLAW CANADA

The Inner Temple Library's subscription provides access to Canadian cases and legislation.

Cases

To search for a case click on the **All Canadian Cases** tab. You can then search by jurisdiction or subject. Once you have made a selection a search box will appear. Fill in the appropriate details.



A list of search results will appear. Click on the item you need and the document will appear.

Legislation

To find a piece of legislation, there are 4 options: All Canadian Legislation; Statutes; Regulations and Rules.

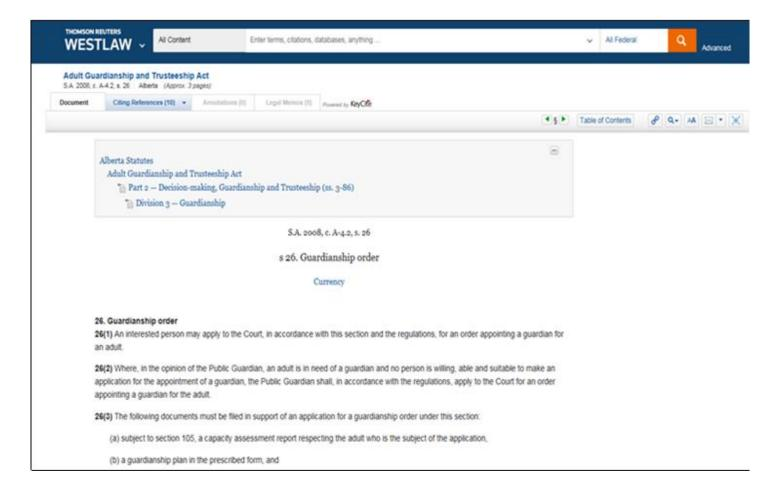
If you select **All Canadian Legislation**, you can search across the database or you can select a jurisdiction or all federal legislation.

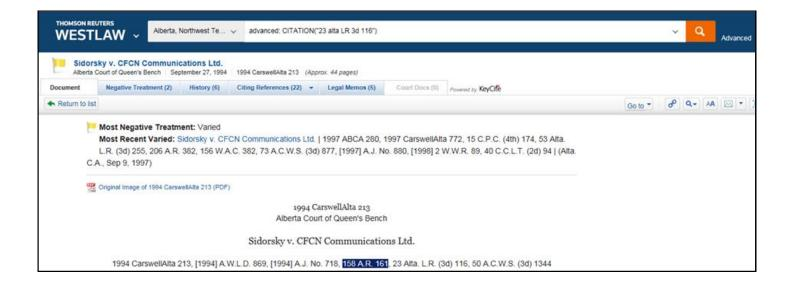
For each option you can choose to search across each individual database or browse lists of legislation.

Once you have found the legislation, it will appear in the form of a Table of Contents. Select the section you need or use the search box at the top of the screen to search within the piece of legislation and then click on the relevant section.

The text will appear on screen.

At the top of the page various tabs will appear: Citing References (for cases citing the section); Annotations; Legal Memos. Where these tabs are greyed out there is no material available.





The document will be displayed in full. At the top of the document are various tabs that provide additional information such as the case's history and treatment; details of where it has been subsequently cited; Legal Memos and Court Documents (where available).